Volume XIV Number 1, 2022

Analysis of Deviations – the Role of Controlling in Small and Medium Sized Agricultural Enterprises

Ľudmila Dobošová, Daniela Hupková, Petronela Švikruhová, Ondrej Beňuš, Ľubomír Gurčík

Faculty of Economics and Management, Slovak University of Agriculture in Nitra, Slovak Republic

Abstract

One of the main tasks of controlling is to identify the deviations of actually achieved results compared to the planned and to find out reasons for their occurrence. Lack of attention to this activity can have negative impact on the company's performance. The paper focuses on identification of selected research results that was conducted in Slovak agricultural enterprises. The main goal of the paper is to evaluate and analyse the approach of agricultural enterprises in Slovakia to the implementation of deviations analysis. The basic technique applied for data collection was a questionnaire survey, which was supplemented by a direct interview with managers of selected agricultural entities. The implementation of the questionnaire survey was preceded by a pre-research (pilot study) carried out in the Czech Republic. Obtained data were statistically examined applying the XLStat statistical program. Based on achieved research results we confirmed presumptions from the theoretical background elaborated in the paper, stating that the analysis of deviations is an integral part of controlling. Furthermore, we identify problematic areas for deviations analysis and also controlling implementation in agricultural enterprises in Slovakia.

Keywords

Agriculture, agricultural enterprises, analysis of deviations, controlling.

Dobošová, Ľ., Hupková, D., Švikruhová, P., Beňuš, O. and Gurčík, Ľ. (2022) "Analysis of Deviations – the Role of Controlling in Small and Medium Sized Agricultural Enterprises", *AGRIS on-line Papers in Economics and Informatics*, Vol. 14, No. 1, pp. 33-43. ISSN 1804-1930. DOI 10.7160/aol.2022.140103.

Introduction

The aim of business entities is to increase the efficiency of business activities (Váryová et al., 2012). The tool for treating the economic systems is controlling, which allows not only detecting the action of economic and non-economic factors, but also their future development, analysis of deviations from the desired state and prepare corrective actions (Sedliačiková et al., 2015). In addition to financial management and cost accounting, control and analysis of deviations also have a dominant position within controlling tasks (Rautenstrauch and Müller, 2005). The ability to recognize impending current deviations from the plan and their successful removal by the management is the benefit of controlling (Chrenková, 2011). Controlling collects data, reconciles information, checks compliance with plans, identifies deviations and proposes measures (Sósová, 2013). Controlling is a suitable tool for recognizing the impending crisis. It should point out in advance any deviations from the healthy development of the company, reveal the causes, diagnose and promptly determine how remediation can be achieved (Smejkal and Rais, 2013). Controlling ensures information coordination between managers at all ornanizational and managerial levels. It builds an information systém that integrates useful information for its needs and in accordance with the request (Simić and Mašić, 2013). If controlling wants to maintain an influential function in the company it needs to adapt to changed expectations from management (Laval, 2015).

In this sense, controlling differs from control, because it not only records the detected changes but also evaluates them, proposing changes to improve the company's activities (Serina, 2012). Deviation analysis is a method through causes of deviations and deviation influencing factors can be identified - controllable and uncontrollable (Ganeva, 2020). Operational deviation analysis is centred on monitoring and evaluation real value vs. planned (comparison plan vs. reality) (Dolinayová and L'och, 2015). Access to the right information in the right time is crucial for every subject (Látečková et al., 2018). The analysis of deviations provides information with which the company's

management can then implement qualified decisions (Máče, 2013).

Between the preliminary and final information, we almost always encounter certain deviations, which provide very valuable material for managers. They indicate which areas of the controlled process need to be given increased interest (Hradecký et al., 2008). Deviations assure the necessary flexibility within a company, but also increase possible internal control weaknesses (Swinnen et al., 2012). Either follow-up or continuous detection is used to detect deviations. Subsequent investigation is based on the assessment of compliance with the developed standards comprehensively. It can be only made after exceeding a given point in time. On the other hand, the essence of the continuous detection of deviations, in which the so-called difference methods are used, is their detection directly during the performance of the task (Fibírová and Šoljaková, 2012).

Deviations must be caught in time. As the analysis of deviations is a particularly costly process, it is necessary to address only those deviations that are essential for management. A tolerance limit or significance limit must be predetermined for each monitored quantity (Popesko and Papadaki, 2016). The manager pays more attention to the emergence of a negative deviation from a predetermined plan, although he should focus his attention primarily on the positive deviations that can lead the company towards lasting success. Finding the reasons for positive deviations should be one of the primary tasks of the manager (Lojda, 2011).

Even the most precisely defined and quantified deviation must always be supplemented by the cause of its occurrence, or by determining the responsibility for the occurrence of the deviation and then taking appropriate measures so that its probability is minimized in the future (Scholleová, 2009). A significant benefit is that the emergence of a certain deviation can be directly related to the responsibility and personal goals of the employee or manager. At the same time, however, it is not always possible to objectively individual employees responsible for the occurrence of deviations (Petřík, 2005).

Materials and methods

The paper aims to present the results of a research study aimed at mapping the situation in the field of deviations analysis, as one of the main tasks of controlling, within business entities operating in the field of agriculture in Slovakia. The research study was carried out in 2018 based

on qualitative and quantitative research. The object of the research was agricultural enterprises operating in Slovakia, while in the centre of our attention were small and medium-sized enterprises, which occupy a significant share in the agrarian structure of Slovakia. As studies show (Pletnev and Barkhatov, 2016; Yoshino and Taghizadech-Hesary, 2019; Stanciu, 2014; Mura and Buleca, 2014; Dobrovič, 2015), small and medium-sized enterprises play an important role in the market economy and are an integral part of it. Lesáková (2007) notes that the condition for the survival of SMEs is their ability to react and adapt to change. Many studies (Sedliačiková et al., 2012; Bednárová, 2008) confirm that the biggest barrier that prevents SMEs from applying new approaches is their fear of innovative methods and modernization.

In order to obtain relevant results from the practice of agricultural enterprises, we conducted research using a questionnaire and direct interviews with representatives of selected enterprises. We followed up on the research we carried out Czech the Republic. in We interviewed 20 agricultural entities that participated the questionnaire survey In this brief questionnaire survey, we found that:

- agricultural entities in the Czech Republic monitor deviations that arise for them within the scope of their business activities,
- when monitoring deviations, enterprises compare the analysed indicators with indicators from previous periods,
- 80% of surveyed enterprises also deal with the analysis of the causes of deviations,
- the most common cause of deviations is poor planning and incorrect organization.

When creating the target sample of agricultural holdings, we worked with a database provided by the Agricultural Paying Agency. From this database, we created a sample of enterprises by the controlled selection, so that it corresponds to the structure of agricultural enterprises in Slovakia in terms of the legal form of business and size (number of employees). We excluded micro-enterprises from the survey. The companies that formed the sample were represented throughout the territory of the Slovak Republic, so the criterion of location was also met. In order to achieve a higher return on the questionnaires, all agricultural subjects in the sample were contacted by telephone. We contacted a total of 582 agricultural entities with a request to complete the questionnaire in electronic form. After the return of questionnaires and excluding questionnaires that were incorrectly filled or were filled in by micro-enterprises, we reached the level of 150 correctly completed questionnaire forms from small and mediumsized agricultural entities. Our main goal was to find out whether farms monitor deviations, how they monitor them or look for the causes of their occurrence. That is the most common reason why the results achieved differ from the predetermined plan.

The research study focused on finding answers to the following questions:

- Do you observe deviations when fulfilling the set goals?
- What importance has activity in the company?
- How are deviations monitored in your company?
- Are you researching and looking for the causes of deviations?
- What are the most common causes of deviations in your business?
- In which periods (specifically in which activities) do you evaluate deviations?

The respondents who answered the questions in the questionnaire were company managers (controllers, heads of economic departments, directors). The classification criteria of companies were the size of the farm, the legal form of business, the length of operation of the company on the market and the existence of controlling in the company.

The data obtained from the questionnaire forms were processed in the statistical program Xstat.

In order to further analyse the obtained answers, the Chi-square test was used, which serves to determine the dependence between the studied phenomena. Hypothesis H_0 states that there is no statistically significant dependence between the variables and hypothesis H_1 confirms a significant dependence.

$$\chi^2 = \sum_{i=1}^k \frac{(f_{ej} - f_{o,j})^2}{f_{o,j}} \tag{1}$$

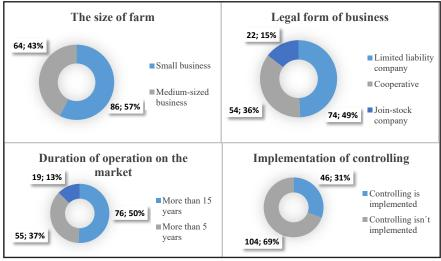
where: $f_{\rm e,j}$ – empirical number of statistical units* $f_{\rm o,j}$ – theoretical number of statistical units k – number of classes

This test can only be used if the condition is met: $f_{o,j} \ge 5$ for j = 1,2, ... k.

In addition to the Chi-square test, there is a correspondence map, which is the output of a multidimensional correspondence analysis and which allows assessing categories of a given variable, their interaction and differences between them, or associations with categories of other variables. In order to determine whether the differences found in the sample are statistically significant or may only be the result of coincidence, we used the Friedman test. Hypothesis H₀ represents the equality of order and H₁ confirms the presence of at least one distribution different from the others.

$$\sum_{i=1}^{n} \sum_{i=1}^{k} T_{ij} = \frac{nk(k+1)}{2}$$
 (2)

where: n – number of blocks k – number of classes T_{ij} - order



Source: own processing

Figure 1: Structure of the researched enterprises.

If we reject hypothesis H_0 in favour of alternative hypothesis H, which states that treatments do not have the same effect, the unresolved question remains which choices differ statistically significantly from each other. Nemenyi's multiple comparison method is used to compare the differences between the individual files. Asymptotically, the critical values for these multiple comparisons are given by:

$$q_{k,\infty}(\alpha)\sqrt{\frac{1}{12}}nk(k+1) \tag{3}$$

where: $q_{k,\infty}(\alpha)$ - critical range value of the independent random variables with distribution N (0, 1).

Results and discussion

The agricultural sector is an important part of an economy and has its own specifics. Its specificities are primarily of the seasonal nature of production and dependence on natural conditions (Steklá et al., 2015). According to the abovementioned information, agricultural holdings must pay close attention to the analysis of deviations. The analysis of deviations has its

irreplaceable place within the controlling tasks. Its aim is not only to detect possible future deviations, but also to find the cause of their potential occurrence, and thus prevent the occurrence of a given deviation in the future. This means finding the cause of a possible deviation before it occurs. As part of a research study, we found out whether agricultural enterprises in Slovakia monitor the deviations that arise within their entrepreneurial activities. The responses of small and medium-sized agricultural entities vary considerably. While most medium-sized enterprises (72%) companies monitor deviations, in the case of small enterprises it is more or less equal, because only 46 (53%) small enterprises pay attention to the occurrence of deviations. Subsequently, we found out how important these subjects consider the implementation of the activity. On a scale of 0 - 5 (0 - no importance, 5 - the greatest importance) questioned managers had to evaluate the importance of division implementation in the company. The modal value of the respondents' answers (mode = 4) confirms the more than average importance of this activity (Table 1).

In order to further investigate the respondents'

Size of the enterprise			
H_0	There is no statistically significant relationship between company size and deviation tracking		
H ₁	There is a statistically significant relationship between the size of the company and the monitoring of deviation		
Significance of the test (p value)	0.0222		
Comparison	p < 0.05		
Result of the test	Acceptance of H ₁		
Pearson's correlation coefficient	0.1867		
Time on the market			
$\mathbf{H}_{_{0}}$	There is no statistically significant relationship between the length of a company's presence in the market and the monitoring of deviations		
H ₁	There is a statistical relationship between the length of a company's presence in the market and the monitoring of deviations		
Significance of the test (p value)	0.0005		
Comparison	p < 0.05		
Result of the test	Acceptance of H_1		
Pearson's correlation coefficient	0.3192		
Legal form of business			
\mathbf{H}_{0}	There is no statistically significant relationship between the legal form of the business and the monitoring of deviations		
H ₁	There is a statistically significant relationship between the legal form of the business and the monitoring of deviations		
Significance of the test (p value)	0.4575		
Comparison	p > 0.05		
Result of the test	Acceptance of H_0		

Source: own processing, XLStat

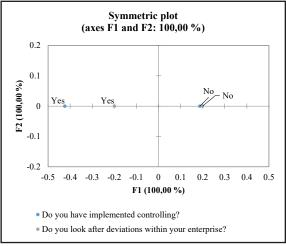
Table 1: Outcome of Chi-quadrat test a Pearson's correlation coefficient.

answers, we performed a Chi-square test to determine the dependence and Pearson's correlation coefficient to determine the strength of the dependence.

The result of the Chi-square test shows that the size of the company has an impact on the monitoring of deviations within observed companies. Therefore, we reject the null hypothesis at the level of significance alpha = 0.05 related to the absence of dependence and accept an alternative hypothesis related to the existence of the enterprise and the size of the enterprise. The coefficient expressing the strength of dependence refers only to a weak dependence. When finding the dependence the monitoring of deviations in the company and the length of operation on the market, the result of the Chi-square test again showed the same result and confirmed the dependence. again rejected the null hypothesis of the absence of dependence and accept hypothesis. The alternative strength of the dependence expressed by the coefficient of dependence ranges from weak to medium. The influence of the last analysed factor, the legal form of business, has not been proven. The chi-square test did not confirm dependence, which means that the null hypothesis that there is no dependence cannot be rejected. Furthermore, we aimed to identify whether there is a dependence between the existence of controlling in the company and the monitoring of deviations. We performed the Chi-square test again.

Since the calculated value of p is lower than the level of significance alfa = 0.05, we reject the null hypothesis and accept an alternative hypothesis that refers to dependence between the existence of controlling in the company and the monitoring of deviations. Pearson's correlation coefficient refers to a medium-strong dependence (Table 2).

In the Figure 2 we show a correspondence map on which the relationship between variables is visualized. Almost all companies that have implemented controlling also monitor the deviations. This means that answers of the respondents to the two selected questions correspond and confirm that analysis of deviations is one of the main tasks of controlling, as written by Máče (2013), Synek (2011), Dolinayová and Ľoch (2015) and many others.



Source: own processing

Figure 2: Correspondence map.

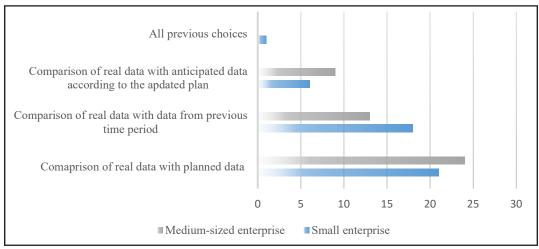
In the next question, we asked respondents who monitor deviations about the system of monitoring. As part of the monitoring of deviations, the actually achieved results are compared with the expected ones. Expected results represent standards that may take the form of planned results or may be in the form of results achieved in previous years. These can be determined in natural or in financial terms.

As shown in Figure 3, investigated the structure of responses when comparing respondents representing small enterprises and respondents representing medium-sized enterprises is very similar. It means that the use of different methods of monitoring deviations in small and medium-sized enterprises is almost identical. Most

H ₀	There is no statistically significant relationship between the existence of controlling in the company and the monitoring of deviations				
H ₁	There is a statistically significant relationship between the existence of controlling in the company and the monitoring of deviations				
Significance of the test (p value)	0.0001				
Comparison	p < 0.05				
Result of the test	Acceptance of H ₁				
Pearson's correlation coefficient	0.4093				

Source: own processing, XLStat

Table 2: The result of the Chi-square test and the Pearson correlation coefficient.



Source: own processing

Figure 3: Method of deviations monitoring within agricultural holdings.

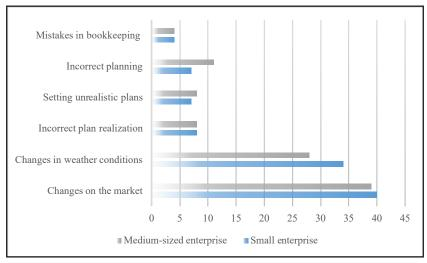
of the small enterprises, a total of 21 (46%) and the most medium-sized enterprises, a total of 24 (52%) compare the actual data with the planned data. The comparison of the actual data with the expected data according to the updated plan is performed by 6 (13%) small agricultural entities and 9 (20%) medium-sized ones. Only 1 small enterprise (2%) stated that it implements all previous methods of monitoring deviations.

The fact that farms are not flexible by planning we evaluate as a negative fact. Látečková et al. (2018) also confirms that flexibility and integration are the basic factors of well-functioning economic systems. As explained in the abovementioned text, we must emphasize that only a small number of agricultural holdings incorporate into their original plans the changes that will occur during its implementation. It can be said that these farms approach planning is very flexible, using up-to-date information That is also reflected in their flexible management. Such planning and the resulting monitoring of deviations is desirable from the point of view of controlling. We further asked respondents who monitor the deviations if they are also looking for the cause of occurrence. The only identification of the generated deviations does not bring any useful information for the company. From all 92 agricultural holdings (small and mediumsized) following deviations, 91 (99%) of them looks also for the cause of deviation. Scholleová (2009), Petřík (2005), Fibírová and Šoljaková (2012) argue that even the most precisely defined and quantified deviation must always be supplemented by the cause of its occurrence. As the majority answered positively, we also examined the most common causes of deviations in their business. Respondents could choose more

than one option, or they could write their own answer.

From the Figure 4 it is clear at first sight that both small and medium-sized enterprises pay the greatest importance to the emergence of deviations related to changes in market conditions. 40 (87%) mediumsized enterprises and 39 (85%) small enterprises chose this option. The second most frequent response for all three types of companies was the change in weather conditions. This is due to the fact that, compared to other sectors of the economy, agriculture is significantly affected by the weather. This factor is not in the hands of agricultural holdings. Natural disasters, pests, diseases, animal diseases, epidemics are considered to be the most significant risks in agriculture. Changes in weather conditions, as the cause of deviations, concern 28 (61%) medium-sized enterprises and 34 (74%) small enterprises. Jankelová et al. (2017) confirm that the production process in agriculture directly depends on the climatic conditions, which determine the risk level in different ways in the individual areas. Changes in market conditions and changes in weather conditions are factors that are not entirely or at all controllable by agricultural holdings. According to Juríčková et al. (2018) agricultural businessmen, therefore prefer to plan their managerial works in a shorter perspective, as they have to react to the challenges of given concrete and insisting situation.

The interview we conducted with selected agricultural subjects confirmed that the most common causes of deviations are the two factors described above. Farms also added that changes in weather conditions also affect changes



Source: own processing

Figure 4: Most common causes of deviations within agricultural enterprises.

in market conditions (e.g. due to the non-harvest of individual commodities, market prices increase and vice versa). There are also factors that are fully in the hands of the entrepreneurs. Farmers are aware that deviations can also be caused by deviations arising within the holding. These mainly cause such as incorrect planning, incorrect implementation of plans, setting unrealistic goals or errors in accounting.

Another question we asked was intended to find out in which activities and in which periods farms evaluate deviations. We offered respondents a choice of several options, or they could write their own answer. Using the Friedman test, we determined whether there were statistically significant differences in farm responses (Table 3).

$\mathbf{H_0}$	There are no statistically significant differences in the frequency of evaluation of deviations for individual activities		
H,	There are statistically significant differences in the frequency of evaluation of deviations for individual activities		
Significance of the test (p value)	0.0001		
Comparison	p < 0.05		
Result of the test	Acceptance of H ₁		
Pearson's correlation coefficient	0.4093		

Source: own processing, XLStat

Table 3: Results of Friedman test.

Using the Friedman test, we concluded that we reject the null hypothesis and accept

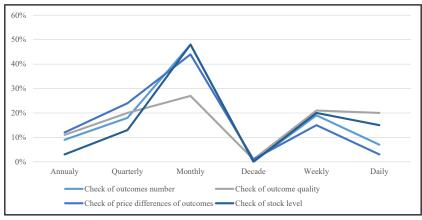
the alternative hypothesis, which states that there are statistically significant differences in the frequency of evaluation of deviations according to individual activities. A deeper look at the given issue is offered by Neményi's method. Results are given in the Table 4. According to the result of Neményi's method, we state that respondents most often check the price differences of inputs. The second most frequently performed control focused on the detection of deviations is the inspection of numerous states of outputs. On the contrary, the least attention is paid by agricultural holdings to the control of stocks, as well as to the control of product quality, because they do not carry out inspections in these activities as often as in the above-mentioned activities.

Activity		Groups	
Inventory check	A		
Quality control of outputs	A		
Checking the numerous states of the outputs		В	
Control of price differences of inputs		В	

Source: own processing, XLStat

Table 4: Results of Neményi's method.

The Figure 5 offers a more detailed look at how often agricultural entities evaluate deviations in specific activities. Most farms in the research sample inspect all the named activities at monthly intervals. A relatively large percentage of subjects evaluate deviations in the given activities on a weekly and quarterly basis. 20% of respondents stated that they evaluate deviations in the quality of outputs on a daily basis, and 15% of entities perform a daily inventory check. Some



Source: own processing

Figure 5: Intervals for evaluating deviations in specific activities.

entities stated that they carry out inspections of the activities only annually. After an interview with selected agricultural entities, we can say that the daily control of the quality of outputs is carried out only in selected sections of production, especially in animal production. A typical example is a milk, the quality of which is checked every day. Also, the daily stock control is performed only in selected sections, e.g., compound feed for livestock and farm animals is inspected daily.

Conclusion

Companies in the Czech and Slovak Republic have been gradually adopting several concepts and tools for measuring and managing performance and are more familiar with them and the application process. The vast majority of their application is still limited in comparison to the rest of the world (Zámečník and Rajnoha, 2015). The issues of assessing the effectiveness of the company management system as a whole or of its individual sub-systems while making managerial decisions on their implementation are becoming an urgent issue of modern management (Kuzmina-Merlino and Savina, 2015). Monitoring and analysis of actual economic processes is an important tool for operational controlling. The aim of monitoring is to provide the management relevant information about the deviations of the actual revenues, expenses, profit, etc. (Dolinayová and Loch, 2015). Our research confirmed that the analysis of deviations is one of the most important controlling activities as there is a demonstrable statistical dependence between them (monitoring of deviations and the existence of controlling in the company). Deviation reflections focus on critically evaluating the success of decisions (Pietsch and Scherm, 2001). The problem of Slovak agricultural enterprises is that they compare the resulting deviations by comparing the actually achieved results with planned and not with expected results according to the updated plan. From the creation of the plan to its comparison with reality, they do not incorporate any changes occurring during its implementation. Such an approach lacks the basic feature of controlling, namely the reaction over time. The most common cause of deviations are changes in market conditions, which often result from changes in weather conditions, on which agriculture is more dependent than other sectors. Analysis of deviations should be a priority for all companies that want to be competitive in the market. However, our research has revealed shortcomings in this area. Not just the analysis of deviations, but also the planning itself represents important controlling activity. These two activities can bring effective results only if they are interconnected. Uur research revealed that shorcomings made by farms are caused by unsuficcient planning. Respondents' answers pointed to the low flexibility of farms in response to changes in planning. Based on our finding we suggest further research is needed. If company lack a good and precise planning system, it is almost unimaginable to analyse deviations and their causes. If a business entity is interested in completing their business as long as possible, it is necessary to realize innovations that drive business and are regarded as a tool maintain competitiveness (Rajnoha and Lorincová, 2015).

The future of agricultural enterprises depends on the flexibility of the management concept, which can respond quickly to frequent, dynamically changing market conditions. Deviations analysis as one of the tasks of controlling leads to corporate flexibility. It reveals differences before the end of the process and allows corrective action to be taken at an early stage to prevent inconsistency between the reality and the plan.

Acknowledgements

This paper was supported by the Grant Agency of the Slovak University of Agriculture in Nitra under project GA 30/2019.

Corresponding authors

Ľudmila Dobošová

Faculty of Economics and Management, Slovak University of Agriculture in Nitra

Tr. A. Hlinku 2, 949 01 Nitra, Slovak Republic

Phone: +421908531150, E-mail: ludmila.dobosova@uniag.sk

References

- [1] Bednárová, Ľ. (2008) "Projekt zavádzania finančného controllingu v malých a stredných podnikoch", Projektový management - teorie a praxe, Reviewed collection of papers,.Zlín, Tomas Bata University. ISBN 978-80-7318-695-1. (in Slovak).
- [2] Dobrovič, J. (2015) "Regional Development of Small and Medium-Sized Enterprises (smes) in the Prešov Region with Focus on Tourism", *Procedia Economics and Finance*, Vol. 34, pp. 594-599. ISSN 2212-5671. DOI 10.1016/S2212-5671(15)01673-1.
- [3] Dolinayová, A. and Loch, M. (2015) "Controlling Instruments Used for Monitoring and Evaluation Processes in the Rail Freight Companies", *Procedia Economics and Finance*, Vol. 34, pp. 113-120. ISSN 2212-5671. DOI 10.1016/S2212-5671(15)01608-1.
- [4] Fibírová, J. and Školjaková, L. (2010) "*Reporting*", 3rd ed., Grada Publishing, Prague. 224 p. ISBN 978-80-247-2759-2.
- [5] Foltínová, A. and Dubcová, G. (2010) "Aplikácia vybraných modelov analýzy nákladov v operatívnom controllingu", In *Aktuálne pohľady na konkurencieschopnosť a podnikanie*. Bratislava, EKONÓM. pp. 39-49. ISBN 978-80-225-3079-8. (in Slovak).
- [6] Ganeva, G. (2020) "Deviation analysis as a control method", *Trakia Journal of Sciences*, Vol. 18, No. 1, pp. 625-629. E-ISSN 1313-3551, ISSN 1312-1723. DOI 10.15547/tjs.2020.s.01.100.
- [7] Hradecký, M., Lanča, J. and Šiška, L. (2008) "Manažerské účetnictví", 1th ed., Grada Publishing, Prague, 259 p. ISBN 8024724715. (in Czech).
- [8] Chrenková, I. (2011) "Controlling in the conditions of Czech Republic", *AGRIS on-line Papers in Economics and Informatics*, Vol. 3, No. 2, pp. 3-14. ISSN 1804-1930.
- [9] Jankelová, N., Masár, D. and Moricov, Š. (2017) "Risk factors in the agriculture sector", *Agricultural Economics*, Vol. 63, pp. 247-258. E-ISSN 1805-9295, ISSN 0139-570X. DOI 10.17221/212/2016-AGRICECON.
- [10] Juríčková, Z., Kapsdorferová, Z. and Kadlečíková, M. (2018) "The state of management development in agricultral entities", In *Internation scintific days 2018*, Prague: Wolters Kluwer ČR., pp. 1708-1721. ISBN 978-80_7598-180-6.
- [11] Kuzmina-Merlino, I. and Savina, S. (2015) "Assessing the Effectiveness of Improved Financial Management System Using the Expertise-oriented Approach", *Procedia-Social and Behavioral Sciences*, Vol. 207, No. 20, pp. 833-842. ISSN 1877-0428. DOI 10.1016/j.sbspro.2015.10.174.
- [12] Laval, V. (2015) "Impact of recent megatrends on the controlling role model", *Procedia Economics and Finance*, Vol. 27, pp. 54-63. ISSN 2212-5671. DOI 10.1016/S2212-5671(15)00971-5.
- [13] Látečková, A., Bolek, V. and Szabo, Ľ. (2018) "Information Systems in Agricultural Enterprises: An Empirical Study in Slovak Republic", *AGRIS on-line Papers in Economics and Informatics*, Vol. 10, No. 2, pp. 49-60. ISSN 1804-1930. DOI 10.7160/aol.2018.100205.
- [14] Lojda J. (2011) "*Manažerské dovednosti*", 1th ed. Grada Publishing, Prague. ISBN 978-80-247-3902-1. (in Czech).

- [15] Máče, M. (2013) "Účetnictví a finanční řízení", 1th ed., Grada Publishing, Prague. ISBN 9788024745749. (in Czech).
- [16] Mura, L. and Buleca, J. (2014) "Trends in international business of the Slovak small and medium food enterprises", *Procedia-Social and Behavioral Sciences*, Vol. 110, pp. 905-912. ISSN 1877-0428. DOI 10.1016/j.sbspro.2013.12.936.
- [17] Petřík T. (2005) "Ekonomické a finanční řízení firmy. Manžerské účetnictví v praxi", 1th ed., Grada Publishing, Prague. ISBN 9788024710464. (in Czech).
- [18] Pietsch, G. and Scherm, E. (2001) "Die Reflexionsaufgabe im Zentrum des Controlling", *Controlling & Management Review: Zeitschrift für Controlling und Management*, Vol. 45, No. 5, pp. 307-313. ISSN 2195-8270. DOI 10.1007/BF03254043.(in German).
- [19] Pletnev, D. and Barkhatov, V. (2016) "Business success of small and medium sized enterprises in Russia and social responsibility of managers", *Procedia-Social and Behavioral Sciences*, Vol. 221, pp. 185-193. ISSN 1877-0428. DOI 10.1016/j.sbspro.2016.05.105.
- [20] Popesko, B. and Papadaki, Š. (2016) "*Moderní metody řízení nákladů*", 2th ed., Grada Publishing, Prague. ISBN 978-80-247-5773-5. (in Czech).
- [21] Rajnoha R. and Lorincová S. (2015) "Strategic Management of Business Performance Based on Innovations and Information Support in Specific Conditions of Slovakia", *Journal of Competitiveness*, Vol. 7, No. 1, pp. 3-21. E-ISSN 1804-1728, ISSN 1804-171X. DOI 10.7441/joc.2015.01.01.
- [22] Rautenstrauch, T. and Müller, Ch. (2005) "Verständnis und Organisation des Controlling in kleinen und mittleren Unternehmen", *Zeitschrift für Planung & Unternehmenssteuerun*g, Vol. 16, pp. 189-209. ISSN 1613-9267. DOI 10.1007/BF02848578. (In German).
- [23] Sedliačiková, M., Šatanová, A. and Foltínová, A. (2012) "Finančný controlling v teórii a praxi malých a stredných podnikov", *Ekonomický časopis*, Vol. 60, No. 9, pp. 949-965. ISSN 0013-3035. (In Slovak).
- [24] Sedliačiková, M., Vacek, V. and Sopková, E. (2015) "How Slovak small and medium enterprises perceive financial controlling", *Procedia Economics and Finance*, Vol. 26, pp. 82-85. ISSN 2212-5671. DOI 10.1016/S2212-5671(15)00842-4.
- [25] Serina, P. (2012) "Controllingový prístup manažmentu nákladov vo verejnej správe", In: Aktuálne problémy podnikovej sféry, Collection of scientific papers, Bratislava, EKONÓM. pp. 469-474. ISBN 978-80-225-3427-7. (in Slovak).
- [26] Scholleová, H. (2009) "*Investiční controlling*", 1th ed., Grada Publishing, Prague. ISBN 978-80-247-2952-7. (in Czech).
- [27] Simić, S. and Mašić, B. (2013) "Controlling function is necessary in modern organizations busines", *Metalurgia International*, Vol. 18, No. 6, pp. 226-230. ISSN 1582-2214.
- [28] Smejkal, V. and Rais, K. (2013) "*Řízení rizik ve firmách a jiných organizacích*", 4th ed., Grada Publishing, Prague. ISBN 978-80-247-4644-9. (in Czech).
- [29] Sósová, V. (2013) "Zavádzanie personálneho controllingu v MSP", In *Aktuálne problémy podnikovej sféry*, Collection of scientific papers, Bratislava, EKONÓM. pp. 498-503. ISBN 978-80-225-3636-3. (in Slovak).
- [30] Stanciu, R. D. (2014) "Do Romanian small and medium-sized enterprises use performance management? An empirical study", *Procedia Social and Behavioral Sciences*, Vol. 124, pp. 255-262. ISSN 1877-0428. DOI 10.1016/j.sbspro.2014.02.484.
- [31] Steklá, J., Gryčová, M. and Homolka, J. (2015) "Evaluation of capital structure of agricultural cooperatives", *AGRIS on-line Papers in Economics and Informatics*, Vol.7, No. 3, pp. 37-48. ISSN 1804-1930. DOI 10.7160/aol.2015.070304.

- [32] Swinnen, J., Depaire, B., Jans, M. J. and Vanhoof K. (2012) "A Process Deviation Analysis A Case Study", In Daniel F., Barkaoui K., Dustdar S. (eds) *International Conference on Business Process Management, BPM 2011, Lecture Notes in Business Information Processing*, Col. 99, Springer, Berlin, Heidelberg. DOI 10.1007/978-3-642-28108-2 8.
- [33] Šebej V. and Foltínová Ľ. (2011) "Nachádza finančný controlling uplatnenie aj v malých a stredných podnikoch?", *Aktuálne pohľady na konkurencieschopnosť a podnikanie. Nové výzvy*, Collection of scientific papers, Bratislava, EKONÓM. pp. 503-507. ISBN 978-80-225-3200-6. (in Slovak).
- [34] Váryová, I., Košovská, I. and Vaňová, A. F. (2012) "Information tools of cost managing in agricultural enterprises", *Ekonomika Pol'nohospodárstva*, Vol. 12, No. 3, pp. 58-66. ISSN 1335-6186. DOI 10.22004/ag.econ.231861.
- [35] Yoshino, N. and Taghizadeh-Hesary, F. (2019) "Optimal credit guarantee ratio for small and medium-sized enterprises' financing: Evidence from Asia", *Economic Analysis and Policy*, Vol. 62, pp. 342-356. ISSN 0313-5926. DOI 10.1016/j.eap.2018.09.011.
- [36] Zámečník, R. and Rajnoha, R. (2015) "Business process performance measurement under conditions of business practice", *Procedia Economics and Finance*, Vol. 26, pp. 742-749. ISSN 2212-5671. DOI 10.1016/S2212-5671(15)00833-3.